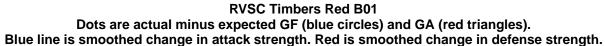
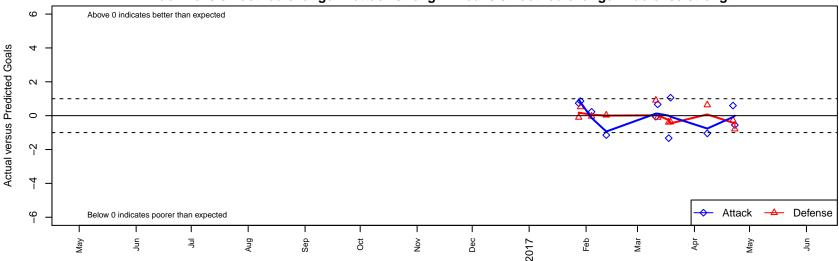
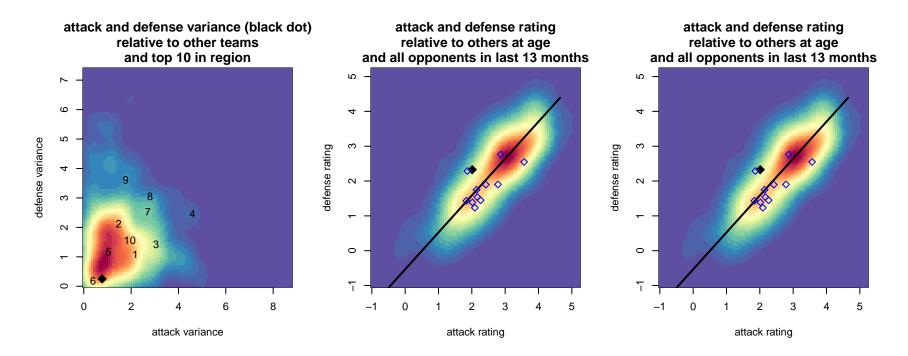
RVSC Timbers Red B01

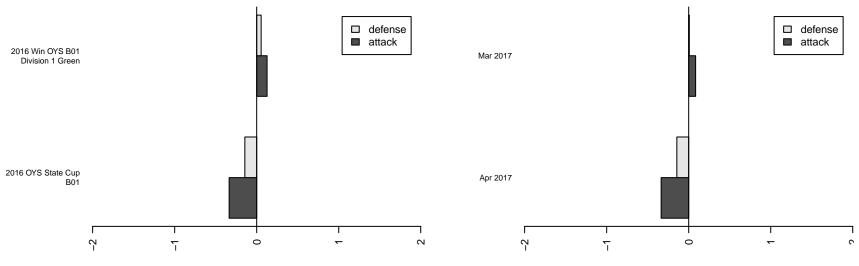
Rogue Valley SC Medford, OR B01 total strength=1426 attack=7.49 defense=10.24 spr league = Win OYS B01 Div 1 Green alt names used: RVT 01B Red RVT 01B Red Venues played: 2016 Win OYS B01 Division 1 Green 2016 OYS State Cup B01







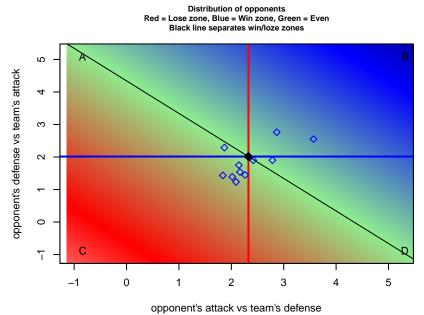
Performance relative to 13 month average



average number of goals per game relative to expected

average number of goals per game relative to expected

Performance relative to 13 month average



lot. A=Neither has attack advantage, B=Opponent has both attack and defense advantage, C=Opponent has both attack and defense disadvantage, D=Both have

date	home		away		venue	pred.home	pred.away
2017-04-23	Eastside Timbers Red B01	4	RVSC Timbers Red B01	0	2016 OYS State Cup B01	3.21	0.55
2017-04-22	FC West Inter B01	2	RVSC Timbers Red B01	1	2016 OYS State Cup B01	1.73	0.41
2017-04-08	RVSC Timbers Red B01	0	THUSC Steel B01	0	2016 OYS State Cup B01	1.05	0.63
2017-03-19	SOSA B01	1	RVSC Timbers Red B01	3	2016 Win OYS B01 Division 1 Green	0.62	1.94
2017-03-18	RVSC Timbers Red B01	1	Bend FC Timbers White B01	1	2016 Win OYS B01 Division 1 Green	2.33	0.61
2017-03-12	Eastside Timbers Black B01	1	RVSC Timbers Red B01	2	2016 Win OYS B01 Division 1 Green	0.89	1.33
2017-03-11	Capital FC Timbers Red B01	0	RVSC Timbers Red B01	2	2016 Win OYS B01 Division 1 Green	0.91	2.06
2017-02-12	RVSC Timbers Red B01	0	Crossfire Oregon Green I B01	1	2016 Win OYS B01 Division 1 Green	1.15	1.03
2017-02-04	THUSC Hornets B01	1	RVSC Timbers Red B01	2	2016 Win OYS B01 Division 1 Green	0.96	1.77
2017-01-29	RVSC Timbers Red B01	2	NEU Lazio White B01	1	2016 Win OYS B01 Division 1 Green	1.14	1.52
2017-01-28	RVSC Timbers Red B01	2	BSC Portland Gold B01	1	2016 Win OYS B01 Division 1 Green	1.26	0.90